

KDS 330 – BUILT FOR TODAY, READY FOR TOMORROW

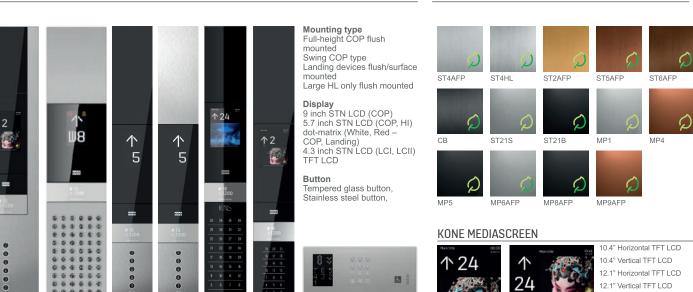


The flush-mounted KDS 330 signalization family for residential and commercial buildings is a revolution in elevator design. Its modular structure means you can swap out different elements - such as the faceplate, display, and even buttons - to add new functions and create a unique look and feel. KDS330 touchless option available.

Green Mark LEED/BREEAM LEED/BREEAM and Green Mark

CAR OPERATING PANEL (COP)

FINISHES





Horizontal COP (SEC & TTC keypad)

Horizontal COP (SEC keypad)



LANDING CALL STATIONS

(KDS floor button)

HALL LANTERNS AND INDICATORS



15" Horizontal TFT LCD

15" Vertical TFT LCD

BUTTONS

Swing COP

. . .

FOOT BUTTON

Glass top panel Steel top panel

0 0 0







FH COP

222







Duplex LCI













Full height COP Full height COP COP



Touch COP





Simplex LCI





Touchless

KDS 220 - EXCELLENT USABILITY

Excellent usability and durable materials make the KONE KDS 220 a reliable choice. Whatever your elevator car interior, the timeless design provides the perfect complement.

CAR OPERATING PANEL (COP)



Dot-matrix (white or amber). STN LCD (white)





Horizontal COP (SEC Key Pad)



Horizontal COP (SEC & TTC keypad)



Horizontal COP (KDS floor button)

height COP

Mounting types Surface mounted: landing, partial height & horizontal COP Flush mounted: full-height COP

Buttons

0

Round surface mounted, Braille as an option Round surface mounted without braille & square surface mounted with braille for

Full hieght COP

EN81-70-2018

BUTTONS





Silver stainless steel with Braille



Black glass



Silver stainless









LANDING CALL STATION



LCS without indicator

FINISHES

LANDING DEVICES

Duplex LCI












Simplex LCI

KSS 280 - MODERN DURABILITY


The KSS 280 signalization family is designed to provide simple, reliable guidance in low and medium-rise residential buildings. Available with a partial or full-height COP, it features a sleek, hardwearing stainless steel faceplate and clear segmented LCD displays for the COP and landing devices.



KSS 140 - READY FOR ANYTHING



LANDING DEVICES



Asturias Satin Brushed Stainless Steel (F)

Scottish Quad Textured Stainless Steel (K)

58855888

Scrolling dot matrix (amber)

KSC 143PH. Partial height KSC 143FH, Full height